### भारतीय मानक Indian Standard

## डायरेक्ट वाष्पशील वायु शीतलन यंत्र के लिए पम्पसेट — विशिष्टि

IS 11951: 2024

(दूसरा पुनरीक्षण)

# Pumpset for Direct Evaporative Air Cooler — Specification

(Second Revision)

ICS 27.200; 23.100.10

© BIS 2024



भारतीय मानक ब्यूरो BUREAU OF INDIAN STANDARDS

मानक भवन, 9 बहादुर शाह ज़फर मार्ग, नई दिल्ली - 110002 MANAK BHAVAN, 9 BAHADUR SHAH ZAFAR MARG NEW DELHI - 110002

www.bis.gov.in www.standardsbis.in

#### **FOREWORD**

This standard (Second Revision) was adopted by the Bureau of Indian Standards, after the draft finalized by the Refrigeration and Air Conditioning Sectional Committee had been approved by the Mechanical Engineering Division Council.

An evaporative cooler also known as desert cooler is a device that cools air through the evaporation of water. Evaporative cooling differs from other air conditioning systems, which use vapor-compression or absorption refrigeration cycles. Evaporative coolers are relatively simpler and requires less energy than other forms of cooling. The pumpset are essential components of cooler and are used for recirculating the water to the filter pad.

This standard was first published in 1987 and was subsequently revised in 2009. In this revision of the standard, the latest advancements in the field particularly in the pump type being used in the manufacturing of various types of evaporative air coolers has been added.

The major changes in this revision are as follows:

- a) Scope has been revised to include submersible pumps;
- b) Terminologies have been added;
- c) Typical components material of the submersible and non-submersible pumps have been added;
- d) Water requirements have been incorporated;
- e) Additional tests have been added; and
- f) Safety requirements which are paramount for a product submerged or in direct contact with water have also been incorporated.

This standard contributes to the Sustainable Development Goal 9 'Industry, Innovation and Infrastructure: Build resilient infrastructure, promote inclusive and sustainable industrialization and foster innovation.

The composition of the Committee, responsible for the formulation of this standard is given in Annex D.

For the purpose of deciding whether a particular requirement of this standard is complied with, the final value, observed or calculated, expressing the result of a test or analysis, shall be rounded off in accordance with IS 2:2022 'Rules for rounding off numerical values (*second revision*)'. The number of significant places retained in the rounded off value should be the same as that of the specified value in this standard.

#### Indian Standard

## PUMPSET FOR DIRECT EVAPORATIVE AIR COOLER — SPECIFICATION

(Second Revision)

#### 1 SCOPE

This standard specifies the performance and safety requirements of water pumpset (submersible and non-submersible) for use in evaporative air coolers of various types for household and similar applications. The types of pumpset covered in this standard shall be capable to handle normal potable water suitable for operating at a rated voltage up to and including 250 V, a.c., 50 Hz for single phase.

#### 2 REFERENCES

The standards listed in <u>Annex A</u> contain provisions which through reference in this text, constitute provisions of this standard. At the time of publication, the editions indicated were valid. All standards are subject to revision, and parties to agreements based on this standard are encouraged to investigate the possibility of applying the most recent edition of these standards.

#### **3 DEFINITIONS**

For the purpose of this standard, the following definitions shall apply:

- **3.1 Clear Water** Clear water shall mean water having the characteristics specified below:
  - a) Turbidity 50 ppm, (silica scale) Max;
  - b) Chlorides 500 ppm, Max;
  - c) Total solids 3 000 ppm, Max;
  - d) pH 6.5 to 8.5;
  - e) Temperature 33 °C, Max; and
  - f) Specific gravity 1.004, Max.
- **3.2 Discharge Head** The maximum height of water which a pump can lift vertically when operated at rated voltage conditions, it is the vertical distance from the water surface to the level of water that pump is able to raise vertically.
- **3.3 Normal Operation** Operation of pumps with zero inlet pressure of clear cold water and discharge at specified maximum head.
- **3.4 Non-Submersible Vertical Pumps** Pump having electrical motor part separated from the liquid part and not immersed in liquid/water during

normal use. It can be independent as shown in <u>Fig. 2</u> (Type 1 or Type 2) where blower is attached on the other side.

NOTE — If any characteristics of the water differ from those specified in 3.4, the pump details shall have to be agreed between the manufacturer/supplier and the user. In such cases, the characteristics shall be specified in the purchase order.

**3.5 Submersible Pumps** — The pumps having the electrical motor part completely or partially immersed in the water while in normal use. See Fig. 1.

#### **4 CLASSIFICATION**

The pumps shall be classified according to the method of installation as follows:

- a) Submersible pump; and
- b) Non-submersible vertical pump (Type 1 and Type 2).

#### **5 MATERIAL**

**5.1** The typical materials used in the pumpset are given in the table in 5.1.1 and 5.1.2 for the guidance of the manufacturer and the user.

#### **5.1.1** Non-Submersible Pumpset

Sl No.	Components	Material
(1)	(2)	(3)
i)	Motor housing (casing)	Rolled steel sheet as per IS 14491 or aluminium casting or cast iron casting
ii)	Impeller blades and impeller housing	Polypropylene as per IS 10951
iii)	Fixing plate	Rolled steel sheet as per IS 14491 or polypropylene as per IS 10951
iv)	Motor shaft	Stainless steel as per IS 6527/ Ceramic

Sl	Components	Material
No.		
(1)	(2)	(3)
v)	Fan	Polypropylene as per IS 10951
vi)	Ball/roller/needle bearing and bush bearing	Non-magnetic self- lubricating bearings/sintered bush/phosphor bronze bush
	•	ials not covered in the table meets all the requirement of

NOTE — Any other materials not covered in the table					
can also be used provided it meets all the requirement of					
the corresponding Indian/ National /International					
Standard as declared by the manufacturer.					

#### **5.1.2** Submersible Pumpset

Sl	Components	Material
No.		
(1)	(2)	(3)
i)	Motor housing	Acrylonitrile
	(casing)	butadiene styrene
		(ABS) as per
		IS 17077
		(Part 1)/Polyurethane

Sl	Components	Material
No.	1	
(1)	(2)	(3)
ii)	Impeller blades	Polyoxymethylene
	and impeller	(POM)/Nylon 6 as per
	housing	IS 13463/Nylon 66 as
	8	per IS 13464
iii)	Motor shaft	Stainless steel as per
,		IS 6527/Ceramics
iv)	Vane	Nylon 6 as per
,		IS 13463/Nylon 66 as
		per IS 13464
v)	Rotor	Magnetic material
V)	Kotoi	Magnetic material
vi)	End bushes	Polyoxymethylene
• • • •		(POM)/Rubber
		(1 OWI)/Rubbel

NOTE — Any other materials not covered in the table can also be used provided it meets all the requirement of the corresponding Indian/National /International Standard as declared by the manufacturer.

#### **6 RATINGS**

**6.1** Ratings shall be as per <u>Table 1</u> and <u>Table 2</u>.

Table 1 AC Motor Driven Pumpsets (Non-Submersible Type)

(Clause 6.1, 7.3, 9.1 and 9.4.2)

Sl No.	Discharge Head	Minimum Discharge	Type 1 Motor Wattage	Type 2 Motor Wattage
	m	l/min	$\mathbf{W}^{-}$	$\mathbf{W}^{-}$
(1)	(2)	(3)	(4)	(5)
i)	up to 1.0	2	50 Max	As per fan/blower motor wattage
ii)	up to 1.5	2	50 <i>Max</i>	As per fan/blower motor wattage
iii)	up to 2.0	2	70 <i>Max</i>	As per fan/blower motor wattage

**Table 2 AC Motor Driven Pumpsets (Submersible Type)** 

(Clauses <u>6.1</u>, <u>7.3</u>, <u>9.1</u>, <u>9.4.2</u>, <u>Annex B</u> and <u>Annex C</u>)

Sl No.	Motor Wattage	Minimum Discharge Head, H <sub>d</sub>	Discharge Measurement Height, h	Minimum Discharge*
	W	m	m	l/min
(1)	(2)	(3)	(4)	(5)
i)	up to and including 5	0.3	0.2	1
ii)	$> 5 \text{ to} \le 10$	0.6	0.5	2
iii)	$> 10 \text{ to} \le 15$	1	0.8	3
iv)	$> 15 \text{ to} \le 20$	1.6	1	7
v)	$> 20 \text{ to} \le 25$	2	1	10

#### NOTES

- 1 \*Pump to be tested with minimum 13 mm I.D. flexible pipe without any sharp bends.
- 2 Pump suction area to be fully immersed in water.
- 3 Tests for minimum discharge and minimum discharge head (H<sub>d</sub>) shall be done as per Annex B and Annex C respectively.
- 4 This includes pumps with or without inlet mesh/filter.

#### **6.2** A typical sketch of the pumpsets are given below:

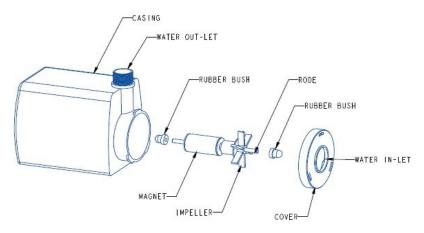


FIG. 1 TYPICAL SECTION OF SUBMERSIBLE PUMP

 $\ensuremath{\mathsf{NOTE}}$  — Bottom suction pump may also be present.

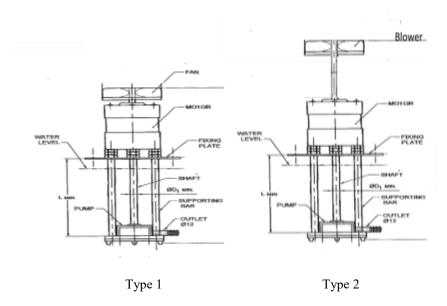


FIG. 2 TYPICAL SECTION OF NON-SUBMERSIBLE PUMP

#### **7 PRIME MOVER**

- **7.1** For non-submersible pumpsets, the motor shall be fan cooled and totally enclosed, conforming to IS 996. For submersible pumps; **13**, **15**, **16**, and **31** of IS 302-1 shall be applicable.
- 7.2 The motor shall have continuous rating and shall run at no load without damage. The motor shall withstand voltage fluctuations within  $\pm$  10 percent.
- **7.3** The power consumption of the motor shall be as specified in Table 1 and Table 2.

#### **8 GENERAL REQUIREMENTS**

- **8.1** The general design of the non-submersible pumpset shall be such as not to allow the motor to go inside the water in the tank of the desert cooler. Submersible pumpset shall be fixed inside the tank.
- **8.2** The pumpset shall be able to withstand vibrations and shock during its normal operation without causing any permanent damage of its components and/or the complete pump assembly.

Compliance shall be checked by carrying out the tests specified in IS 9000 (Part 8).

#### 9 PERFORMANCE REQUIREMENT

- **9.1** Pumpset shall be tested and shall meet the requirements of discharge as given in <u>Table 1</u> and <u>Table 2</u> for non-submersible pumpset and submersible pumpset respectively.
- **9.2** For non-submersible pumps, the motor incorporated in the pumpset shall meet with the requirements of temperature rise and insulation

resistance as per in Table 3 of IS 302-1 and 12.7 of IS 996 respectively, when tested in accordance with the method given IS 996.

#### 9.3 Water Requirement

Water as per <u>3.4</u> shall be used. It shall be clear with no visible contamination and water shall be at less than maximum ambient temperature while in use.

#### 9.4 Reliability Tests

- **9.4.1** The pumpset shall be tested for 500 h continuously at rated voltage in complete evaporative air cooler assembly. The water temperature shall be at room temperature. After the test, the pumpset shall neither get damaged nor shall its performance gets impaired and shall conform to **13** of IS 302-1.
- **9.4.2** To create the actual condition one pumpset sample shall be fitted at appropriate height in the cooler body along with the cooler fan running and having water head as per the <u>Table 1</u> or <u>Table 2</u>. Alternatively, more number of pump samples may be fitted in the same cooler and they shall lift water to a height of 1m and throw water in a duct kept inside the cooler body.
- **9.4.3** The motor shall be enclosed with minimum IP44 protection for non-submersible pumps and IPX8 for submersible pumps in accordance with IS/IEC 60529. These pumps shall be mounted suitably inside the water tank to avoid any fouling with the cooler body and any components inside the tank
- **9.4.4** The minimum water level in the cooler shall be maintained during the test.

**9.4.5** The pumpset shall have temperature over protector.

#### 9.4.6 Dry Run Test

The pump shall be run without water at normal ambient condition. Maximum duration of the test shall be 24 h continuously without failure with temperature over protector. There shall not be any fire during or after the test. After the test, pumpset shall neither get damaged nor shall its performance gets impaired.

#### 9.5 Routine Test

These shall consist of routine tests that would be conducted on each and every unit after completion at the manufacturer's works:

- a) Operational test; and
- b) Leakage current and electric strength at operating temperature as per 13 of IS 302-1.

#### 9.6 Type Test

The type tests shall consist of the tests that would be necessary to check up the performance and characteristics of the units and components, and shall be carried out by a recognized testing authority. Once a unit has undergone type tests, any minor or essential alterations which the manufacturer intends to make, shall further be type tested and shall be carried out in accordance with the procedure laid down in this standard.

- **9.6.1** Besides the routine tests outlined in <u>9.5</u>, the type tests shall comprise of the following tests:
  - a) Performance requirements (9.1);
  - b) Tests on motor (7.3 and 9.2):
    - 1) Motor output (7.3);
    - 2) Temperature rise (Table 3 of IS 302-1); and

- 3) Insulation resistance (12.7 of IS 996)
- c) Reliability tests (9.4):
  - 1) Continuously run test (9.4.1);
  - 2) Ingress protection test (9.4.3); and
  - 3) Dry run test (9.4.6).
- d) Safety requirements (9.7):
  - 1) Leakage current and electric strength at operating temperature (13 of IS 302-1);
  - 2) Moisture resistance (15 of IS 302-1); and
  - 3) Leakage current and electric strength (16 of IS 302-1).

#### 9.7 Safety Requirements

The pumpset shall meet all the safety requirements specified in 13, 15, 16, and 31 of IS 302-1.

#### 10 MARKING

- **10.1** Pumpset shall be marked with the following:
  - a) Manufacturer's name or trademark;
  - b) Serial No. of pump;
  - e) Year of manufacture;
  - d) Rated power consumption of motor;
  - e) Rated voltage and frequency;
  - f) Rated speed (non-submersible);
  - g) Head (m), volume rate of flow, in l/min (LPM); and
  - h) Type of pumpset.

#### 10.2 BIS Certification Marking

The product(s) conforming to the requirements of this standard may be certified as per the conformity assessment schemes under the provisions of the *Bureau of Indian Standards Act*, 2016 and the Rules and Regulations framed thereunder, and the products may be marked with the Standard Mark.

#### ANNEX A

(<u>Clause 2</u>)

#### LIST OF REFERRED STANDARDS

IS No.	Title	IS No.	Title
IS 302 (Part 1): 2008	Safety of household and similar electrical appliances: Part 1 General requirements (sixth	IS 14491 : 1997	Low carbon high strength cold rolled steel sheets and coils for cold forming — Specification
	revision)	IS 17077	Plastics — Acrylonitrile-
IS 996 : 2009	Single phase a.c. induction motors for general purpose (third revision)	(Part1): 2022	Butadienestyrene (ABS) moulding and extrusion materials: Part 1 Designation
IS 3315 : 2019	Evaporative air coolers (desert coolers) — Specification ( <i>third</i>		system and specifications (first revision)
	revision)	IS/IEC 60068-	Environmental testing: Part 2
IS 6527 : 1995	Stainless steel wire rods — Specification (first revision)	2-6:2007	Tests, Section 6 Test Fc: Vibration (sinusoidal)
IS 10951 : 2020	Specification for polypropylene (PP) materials for moulding and extrusion (second revision)	IS/IEC 60529 : 2001	Degrees of protection provided by enclosures (IP Code)

To access Indian Standards click on the link below:

 $https://www.services.bis.gov.in/php/BIS\_2.0/bisconnect/knowyourstandards/Indian\_standards/isdetails/linearity/line$ 

#### ANNEX B

(*Table 2*)

#### TEST METHOD TO MEASURE WATER FLOW AT SPECIFIED HEIGHT/RATING

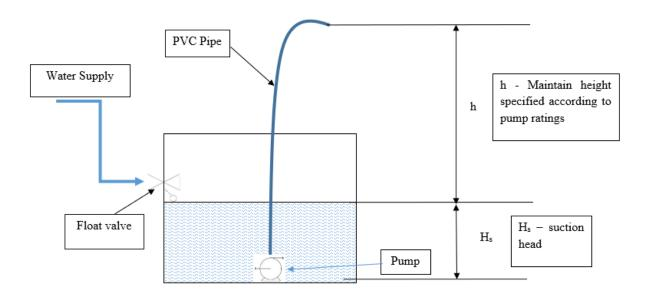


FIG. 3 TEST METHOD TO MEASURE WATER FLOW AT SPECIFIED HEIGHT/ RATING

#### Test method:

- a) Maintain the suction head  $(H_s)$  of water tank by using a float valve connected to water supply to 300 (-10) mm;
- b) Connect regular pipe used in air cooler and fix the discharge height (h) as specified in the Table 2;
- c) Switch on the pump at rated voltage and measure the volume of discharged water in 1 minute using a calibrated measuring flask; and
- d) Calculate the Pump discharge in 1/h by formula below:

Flow rate (1/h) = volume of discharged water in liters per min × 60 (1/h)

#### ANNEX C

(*Table 2*)

#### TEST METHOD TO MEASURE DISCHARGE HEAD

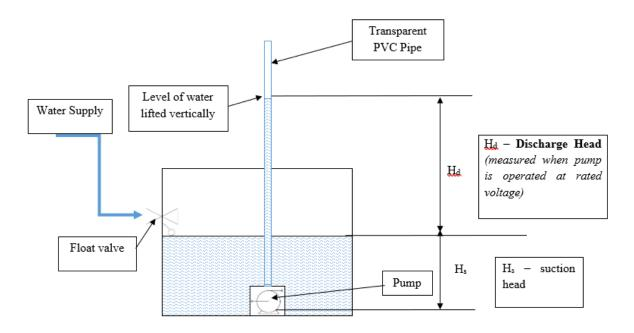


FIG. 4 TEST METHOD TO MEASURE DISCHARGE HEAD

#### Test method:

- a) Maintain the suction head  $(H_s)$  of water tank by using a float valve connected to water supply to 300 (-10) mm;
- b) Connect the pump to a transparent PVC pipe fixed vertically. (Total length should be min 2.5 m above water surface);
- c) Operate the pump at rated voltage and

- observe the maximum level of water which the pump can lift;
- d) Measure the distance between water surface and the level (lower meniscus) of water column inside the transparent pipe; and
- e) The distance measured above is the discharge head  $(H_d)$  of the pump under testing.

#### ANNEX D

(<u>Foreword</u>)

#### **COMMITTEE COMPOSITION**

Refrigeration and Air Conditioning Sectional Committee, MED 03

Organization	Representative (s)
Indian Institute of Technology, Roorkee	Prof Ravi Kumar ( <i>Chairperson</i> )
Blue Star Limited, Mumbai	SHRI JITENDRA BHAMBURE SHRI SUNIL KUMAR JAIN ( <i>Alternate</i> )
BSH Household Appliances Manufacturing Private Limited, Chennai	SHRI LOGANATHAN VIJAY KUMAR SHRI BALASUBRAMANIAN ANAND ( <i>Alternate</i> )
Bureau of Energy Efficiency, New Delhi	Ms Pravatanalini Samal Ms Deepshikha Wadhwa ( <i>Alternate</i> I) Shri Kamran Shaik ( <i>Alternate</i> II) Shri Dheeraj Pandey ( <i>Alternate</i> III)
Carrier Air Conditioning and Refrigeration Limited, Gurugram	SHRI BIMAL TANDON SHRI MANMOHAN KULASHRI ( <i>Alternate</i> I) SHRI JATINDER SHARMA ( <i>Alternate</i> II)
Central Power Research Institute, Bengaluru	Dr P. Chandra Sekhar Shri Gujjala B. Balaraja ( <i>Alternate</i> )
CEPT University, Ahmedabad	SHRI YASH SHUKLA
Copeland India Private Limited, Pune	SHRI S. CHETHAN THOLPADY
Daikin Air Conditioning India Private Limited, Gurugram	SHRI GAURAV MEHTANI
Danfoss Industries Private Limited, Gurugram	SHRI MADHUR SEHGAL SHRI K. L. NAGAHARI ( <i>Alternate</i> I) SHRI M. N. S. V. KIRAN KUMAR ( <i>Alternate</i> II)
Directorate General of Quality Assurance, Ministry of Defence, New Delhi	LT COL DEEPAK SHARMA SHRI S. S. NIKAM ( <i>Alternate</i> )
Electrical Research and Development Association, Vadodara	SHRI GUATAM BRAHMBHATT SHRI RAKESH PATEL SINGH ( <i>Alternate</i> )
Emerson Climate Technologies (India) Private Limited, New Delhi	SHRI CHETHAN THOLPADY SHRI D. P. DESPANDE (Alternate)
Frigoglass India Private Limited, Gurugram	SHRI MAHESH KUMAR MAWAI SHRI MANDEEP SINGH ( <i>Alternate</i> I) MS RITU CHOUHAN ( <i>Alternate</i> II)
Godrej & Boyce Manufacturing Company Limited, Mumbai	SHRI BURZIN WADIA SHRI JASVIR SINGH ( <i>Alternate</i> I) SHRI NARENDRA SHEDGE ( <i>Alternate</i> II)
Honeywell International India Private Limited, Gurugram	SHRI AADITYA PEGALLAPATI SHRI AVINASH KUMAR ( <i>Alternate</i> )
Indian Institute of Chemical Engineering, Kolkata	Dr D. Sathiyamoorthy Dr Sudip K. Das ( <i>Alternate</i> )
Indian Institute of Technology Madras, Chennai	Dr G. Venkatarathnam
Indian Society of Heating, Refrigerating and Air Conditioning Engineers, New Delhi	DR JYOTIRMAY MATHUR SHRI ASHISH RAKHEJA ( <i>Alternate</i> I) SHRI V. MANJUNATH ( <i>Alternate</i> II)

#### Organization

#### Representative (s)

Ingersoll Rand India Limited, Bengaluru SHRI M. VENKANNA

SHRI J. GURUSAMY (Alternate)

International Copper Association India, Mumbai Shri Mayur Karmakar

SHRI SHANKAR SAPALIGA (Alternate)

Intertek India Private Limited, Gurugram SHRI C. M. PATHAK

Johnson Controls-Hitachi Air Conditioning India SHRI RAHUL RAMTEKKAR

Limited, Mehsana MS HEENA RAMSINGHANI (Alternate)

LG Electronics India Private Limited, New Delhi SHRI ADITYA ANIL

Refrigeration and Air Conditioning Manufacturers Shri Kanwaljeet Jawa

Association, New Delhi Shri Harsh Vardhan Pant (Alternate)

Samsung India Electronics Private Limited, SHRI KALICHARAN SAHU

New Delhi Shri Amit Kumar Jha (Alternate)

Sierra Aircon Private Limited, Gurugram SHRI D. K. MUDGAL

SHRI S. DHIMAN (Alternate)

The Chemours India Private Limited, Gurugram SHRI VIKAS MEHTA

SHRI NISHIT SHAH (Alternate)

UL India Private Limited, Bengaluru SHRI V. MANJUNATH

SHRI SATISH KUMAR (Alternate)

Voltas Limited, Mumbai Shri Srinivasan Moturi

SHRI A. D. KUMBHAR (*Alternate*)

Voluntary Organisation in Interest of Consumer

Education (VOICE), New Delhi

SHRI B. K. MUKHOPADHYAY
SHRI H. S. WADHWA (*Alternate*)

In Personal Capacity (H. No. 03, Savita Vihar,

New Delhi)

SHRI J. K. AGRAWAL

In Personal Capacity (506/2, Kirti Apartments, Mayur Vihar, Phase-1 Extension, New Delhi)

SHRI P. K. MUKHERJEE

BIS Directorate General

SHRI K. VENKATESWARA RAO, SCIENTIST 'F'/
DIRECTOR AND HEAD (MECHANICAL ENGINEERING)
[REPRESENTING DIRECTOR GENERAL (*Ex-officio*)]

Member Secretary
MS NEHA THAKUR
SCIENTIST 'B'/ASSISTANT DIRECTOR
(MECHANICAL ENGINEERING), BIS

Panel for Revision of IS 11951, MED 03: P15

Organization Representative (s)

Voltas Limited, Mumbai Shri Srinivasu (Convener)

Bajaj Electricals, Mumbai Shri Socratees Chandrasekaran

SHRI ABHINANDAN DE (Alternate I) SHRI RAUNAK PATEL (Alternate II)

Blue Star Limited, Mumbai SHRI SUNIL KUMAR JAIN

SHRI SHUSHIL KUMAR (Alternate I)

Bureau of Energy Efficiency, New Delhi MS PRAVATANALINI SAMAL

SHRI DHEERAJ PANDEY (Alternate I)

Organization

Representative (s)

CEPT University, Ahmedabad DR YASH SHUKLA

Crompton, Mumbai SHRI SARANG KUSALE

SHRI SENTHIL ARUL (Alternate I) SHR ANKIT GUPTA (Alternate II)

Godrej, Mumbai Shri Yogesh

Havells India, Noida Shri Jujhar Singh

SHRI ANIRUDH KUMAR (Alternate I) SHRI DEBTOSH GANGULY (Alternate II)

Intertek India Private Limited, Gurugram SHRI C. M. PATHAK

Indian Society of Heating, Refrigerating and Air

Conditioning Engineers, New Delhi

SHRI NISHANT GUPTA

Kenstar, Gurugram Shri Yogesh Pargaonkar

Orient Electric, Bhubaneshwar MS AMITA JAIN

SHRI BHARAT SATIJA (Alternate I) SHRI AJIT SINGH (Alternate II)

Panasonic, New Delhi Shri Anil Mehta

UL India Private Limited, Bengaluru SHRI SATISH KUMAR

Usha International Limited, Gurugram Shri Pramod Trivedi

SHRI VIKAS DUA (Alternate I)

Symphony Ltd, Ahmedabad Shri Falgun Shah

V-Guard Industries Limited, Kochi SHRI SIRISH BAKSHI

SHRI SHEKHAR BHALEKAR (Alternate I)

In Personal Capacity (506/2, Kirti Apartments, Mayur Vihar, Phase-1 Extension, Delhi)

SHRI P. K. MUKHERJEE

This Pade has been Intentionally left blank

This Pade has been Intentionally left blank

#### **Bureau of Indian Standards**

BIS is a statutory institution established under the *Bureau of Indian Standards Act*, 2016 to promote harmonious development of the activities of standardization, marking and quality certification of goods and attending to connected matters in the country.

#### Copyright

BIS has the copyright of all its publications. No part of these publications may be reproduced in any form without the prior permission in writing of BIS. This does not preclude the free use, in the course of implementing the standard, of necessary details, such as symbols and sizes, type or grade designations. Enquiries relating to copyright be addressed to the Head (Publication & Sales), BIS.

#### **Review of Indian Standards**

Amendments are issued to standards as the need arises on the basis of comments. Standards are also reviewed periodically; a standard along with amendments is reaffirmed when such review indicates that no changes are needed; if the review indicates that changes are needed, it is taken up for revision. Users of Indian Standards should ascertain that they are in possession of the latest amendments or edition by referring to the website-www.bis.gov.in or www.standardsbis.in.

This Indian Standard has been developed from Doc No.: MED 03 (21881).

#### **Amendments Issued Since Publication**

Amend No.	Date of Issue	Text Affected	

#### **BUREAU OF INDIAN STANDARDS**

#### **Headquarters:**

Manak Bhavan, 9 Bahadur Shah Zafar Marg, New Delhi 110002

Telephones: 2323 0131, 2323 3375, 2323 9402 Website: www.bis.gov.in

Regional	Offices:	Telephones
Central	: 601/A, Konnectus Tower -1, 6 <sup>th</sup> Floor, DMRC Building, Bhavbhuti Marg, New Delhi 110002	{ 2323 7617
Eastern	: 8 <sup>th</sup> Floor, Plot No 7/7 & 7/8, CP Block, Sector V, Salt Lake, Kolkata, West Bengal 700091	2367 0012 2320 9474
Northern	: Plot No. 4-A, Sector 27-B, Madhya Marg, Chandigarh 160019	265 9930
Southern	: C.I.T. Campus, IV Cross Road, Taramani, Chennai 600113	{ 2254 1442 2254 1216
Western	: Manakalya, 4 <sup>th</sup> Floor, NTH Complex (W Sector), F-10, MIDC, Andheri (East), Mumbai 400093	{ 283 25838

Branches: AHMEDABAD, BENGALURU, BHOPAL, BHUBANESHWAR, CHANDIGARH, CHENNAI, COIMBATORE, DEHRADUN, DELHI, FARIDABAD, GHAZIABAD, GUWAHATI, HARYNA, HUBLI, HYDERABAD, JAIPUR, JAMMU & KASHMIR, JAMSHEDPUR, KOCHI, KOLKATA, LUCKNOW, MADURAI, MUMBAI, NAGPUR, NOIDA, PARWANOO, PATNA, PUNE, RAIPUR, RAJKOT, SURAT, VIJAYAWADA.